



500x500mm 500x1000mm

Technical parameter* T = Outdoor

IModel
ILED Type
IPixel Pitch (mm)
IPixel Density (dots/m)
IModule Size (mm) Module
IResolution (dots)
(Cabinet Size (mm)
(Cabinet Weight (KGs)
IRefresh Rate (HZ)
IBrightness (CD/m) Average
IPower (W/m) Driving
IMethod
Viewing Angles (H/V) IP rate
Working Humidity (RH)
Working Temperature (°C)

P2.6	P2.97	P3.91	P2.97T	P3.91T	P4.81T	
SMD1515	SMD1515	SMD2121	SMD1415	SMD1921	SMD1921/SMD2525 can choose	
2,6	2,976	3,906	2,976	3,906	4,807	
147,456	112,896	65,536	112,896	65,536	43,264	
250*250	250*250	250*250	250*250	250*250	250*250	
96*96	84*84	64*64	84*84	64*64	52*52	
"500*500*85 /	"500*500*85 /	"500*500*85 /	"500*500*85/	fl500*500*85 /	ⁿ 500*500*85 /	
500*1000*85"	500*1000*85"	500*1000*85"	500*1000*85"	500*1000*85"	500*1000*85"	
8.5/13.0	8.5/13.0	8.5/13.0	8.5/13.6	8.5/13.6	8.5/13.6	
3840	3840	3840	3840	3840	3840	
600-1000	600-1000	600-1000	4500-5000	4000-5300	3500-5300	
250	250	250	300	300	300	
l/32s 1/16S	I/28s	I/16s	1/14S	1/16S	1/13S	
1607160°	160/160°	160°/160°	120/120°	120°/120°	120°/120°	
IP30	IP30	IP30	IP65	IP65	IP65	
	10%-60%			10%-90%		
-40°C ~ +80°C						
		O:44: /El /L:64				

Sitting/Floor/Lifting/Arc/Special-shaped/Right Angle

HARDWIRED DESIGN

Installation Types

Independent control box + hot plug and play

ALL ENVIRONMENT

Indoor/outdoor/floor/curved allowed

CURRENT-SHARING FOR POWER BACKUP

No black screen phenomenon when power interrupted + signal backup

Brand-new GST10 series is rocked dazzling
Size: 500x500mm Size: 500x1000mm

GST10 series products include indoor and outdoor applications. Under the criterion of fast installation, its control box, HUB board, receiving card and modules are all used hardwired connection for quick removed and plug-in. It features with all rental led display's necessary processes including full-viewing mask, current-sharing for power backup, anti-collision PCB board and so on.


Start from the precise design of rental application

The entire GST10 series are dedicated to solve the problems of instant installation, easy maintenance and anti-collision for rental applications

LATEST TECHNOLOGY OF ANTI-COLLISION

PCB anti-collision welding plate
4 groups of data transmission are adopted





THE DESIGN OF GST10 SERIES SPLICING WITH EACH OTHER

500*500mm & 500*1000mm cabinets can either splicing with each other, or dislocated splicing for more creative displaying

Start from the precise design of rental application

The entire GST10 series are dedicated to solve the problems of instant installation, easy maintenance and anti-collision for rental applications

Continuous Signal

signal backup by two network ports to assure activity easily



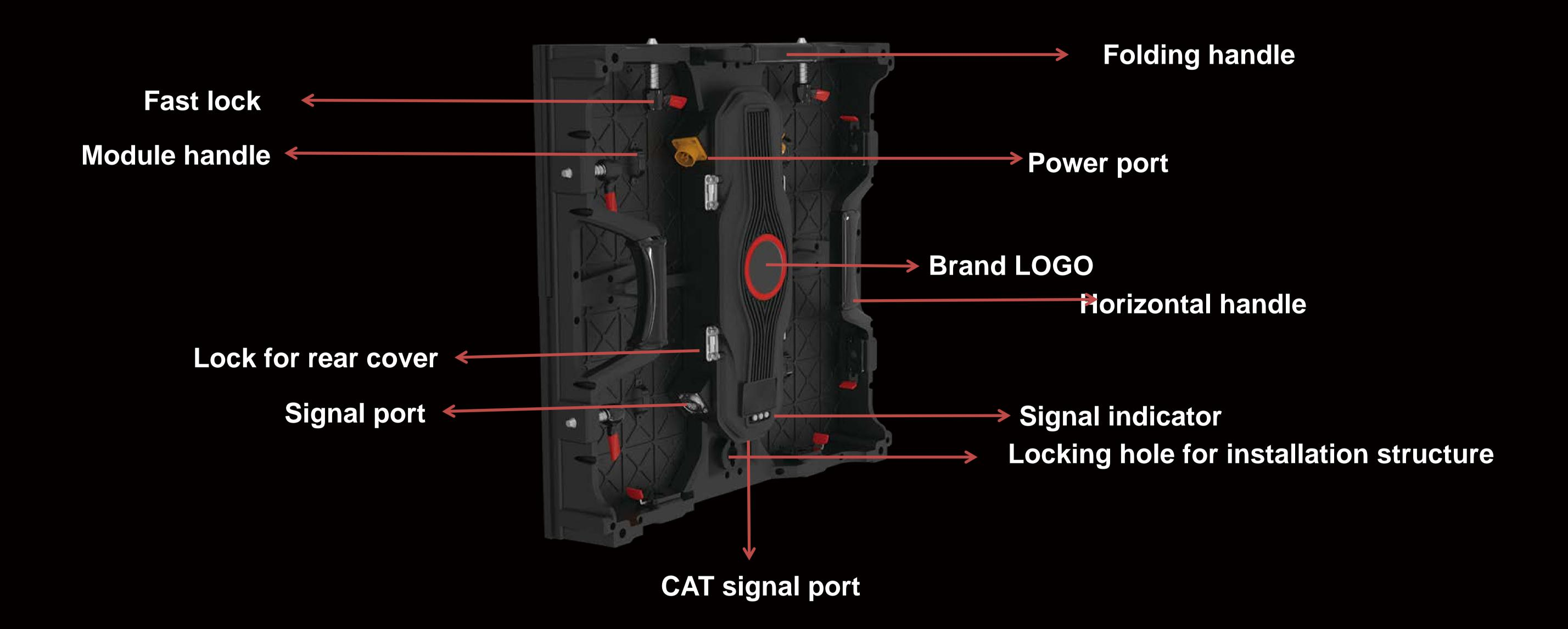


NEVER WORRYING ABOUT SCREEN IN BLACK WITH POWER BACKUP DESIGN


500*1000mm compatible design, more flexible scheme

Start from the precise design of rental application

The entire GST10 series are dedicated to solve the problems of instant installation, easy maintenance and anti-collision for rental applications



-----INTEGRATED MODULAR DESIGN------



Start from the precise design of rental application

The entire GST10 series are dedicated to solve the problems of instant installation, easy maintenance and anti-collision for rental applications

OVERVIEW OF INSTALLATION MODE

Hanging to install

max height <10m



OVERVIEW OF INSTALLATION MODE

Stacking to install

max height <10m



OVERVIEW OF INSTALLATION MODE

Floor Installation

Use fixed fittings



Start from the precise design of rental application

The entire GST10 series are dedicated to solve the problems of instant installation, easy maintenance and anti-collision for rental applications

Indoor Outdoor Floor



PRODUCT ACCESSORIES

*optional accessories









Power cable

Signal cable

Hanging beam*

Video processor*

Back rack*